



MARKET EARNINGS AT A CRITICAL POINT... WILL EARNINGS FORECASTS HOLD UP?

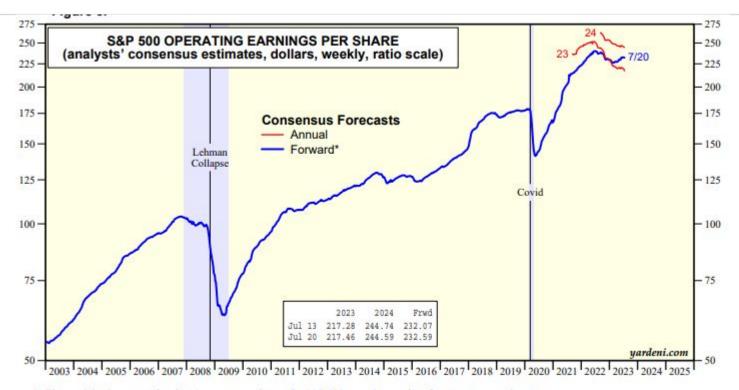
Disclaimer:

The information provided on this presentation is general in nature and does not constitute personal financial advice. The information has been prepared without taking into account your personal objectives, financial situation or needs. Because of this, you should consider the appropriateness of the information for your own objectives, financial situation and needs before acting on it. Also, before you decide to invest in a financial product arranged by a representative of Nucleus Wealth Management Pty Ltd, ABN 54 614 386 266, corporate authorised representative of Nucleus Advice Pty Ltd AFSL 515796 (Nucleus Wealth or we or us), it is important that you read and consider the Product Disclosure Statement relating to the product before making any decision about whether to invest in it. Your Nucleus Wealth adviser can help you with this decision if you would like them to do so.

Agenda:

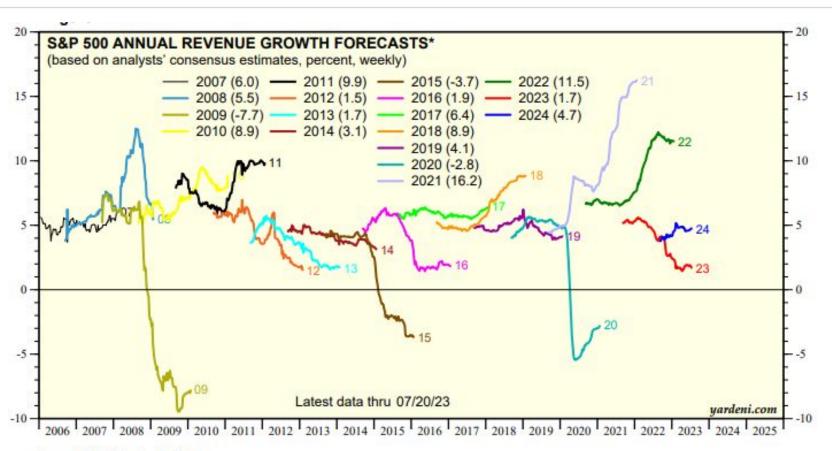
- Global Earnings overview
- Sectors
- Stocks
- Implications for markets

12m forward still outstripping downgrades:



* Time-weighted average of analysts' consensus estimates for S&P 500 operating earnings for current year and next year. Note: Shaded areas are recessions according to the National Bureau of Economic Research. Note: Lehman collapsed 9/15/2008. COVID-19 = WHO declares global pandemic on 3/11/2020. Source: I/B/E/S data by Refinitiv.

Sales Growth:



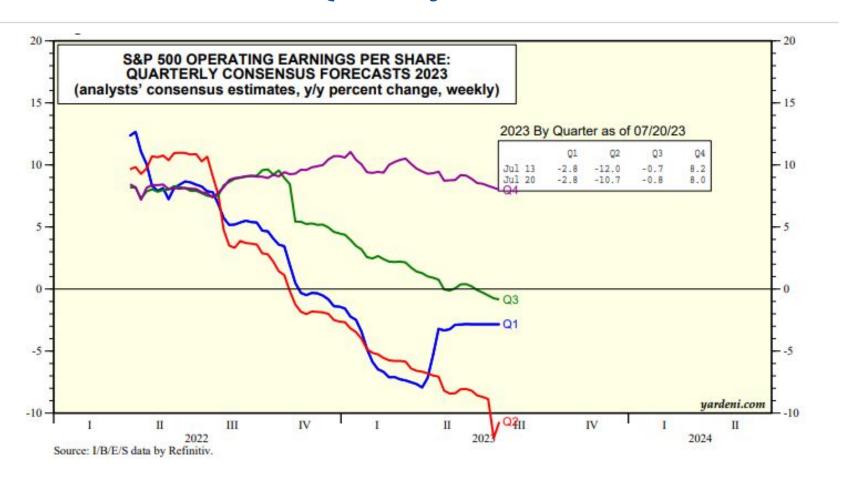
Source: I/B/E/S data by Refinitiv.

EPS Growth:



Source: I/B/E/S data by Refinitiv.

Quarterly:



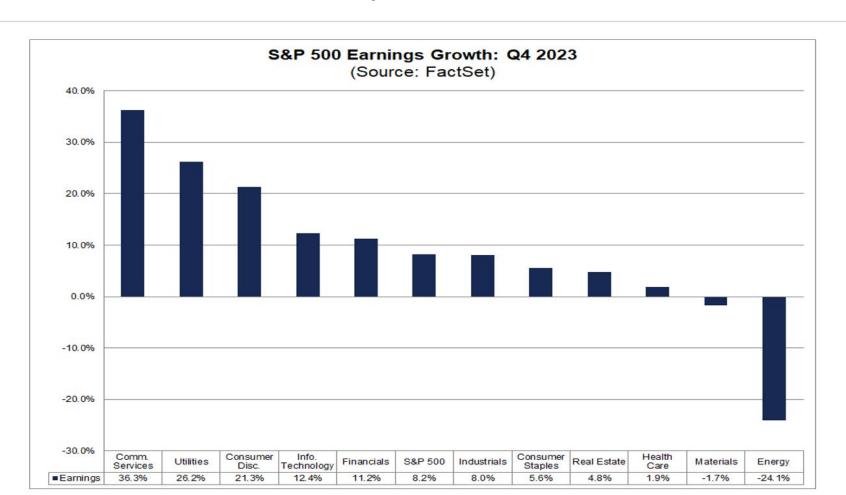
Overall distribution:

	Q2 Surprise	NTM Revision	77.77	2023 Q4 Revision	2024 Revision	
10%	-30%	-9%	-17%	-15%	-9%	
25%	-4%	-2%	-7%	-6%	-3%	
50%	3%	2.0%	-0.8%	-0.5%	0.0%	
75%	10%	4%	2%	1%	1%	
90%	24%	12%	7%	8%	5%	

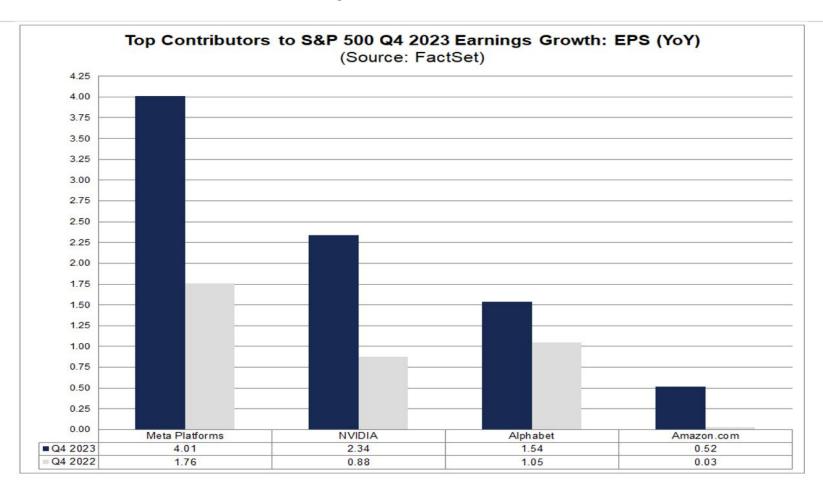
Sector Comps:

itile	Energy	Materials	Cons. Discret.	Cons. Staples	Health Care	Industrial	п	Financials	Real Estate	Comm. Services	Utilities
					1Q Surpi	ise vs 1 mont	h prior				
10%	-65%	-134%	1%	-12%	-27%	-8%	-6%	-24%	-34%	-68%	79
25%	-24%	-45%	4%	2%	1%	-2%	1%	-7%	-13%	-23%	89
50%	-1%	-8%	13%	6%	3%	4%	5%	2%	-6%	0%	109
75%	2%	4%	29%	12%	9%	12%	10%	6%	4%	11%	129
90%	7%	8%	70%	19%	14%	26%	20%	14%	28%	27%	139
				Next Tw	elve Month	Forecast: No	w vs 1 mo	nth ago			
10%	-9%	-26%	-2%	0%	-5%	-4%	-3%	-9%	-29%	-9%	09
25%	-5%	-16%	0%	1%	-1%	0%	0%	-4%	-12%	0%	19
50%	0%	-6%	4%	2%	2%	2%	4%	1%	0%	3%	25
75%	6%	2%	8%	3%	3%	5%	6%	4%	1%	4%	35
90%	30%	8%	16%	5%	5%	15%	23%	6%	7%	9%	39
				20	23Q3 Fore	cast: Now vs 1	. month ag	go			
10%	-32%	-60%	-24%	-4%	-20%	-11%	-15%	-13%	-14%	-44%	-29
25%	-9%	-26%	-5%	-2%	-2%	-6%	-7%	-6%	-5%	-7%	-29
50%	-3.4%	-13.8%	0.0%	0.0%	-0.7%	-0.6%	-0.3%	-1.3%	0.0%	-0.7%	-1.19
75%	-2%	-1%	10%	1%	0%	3%	0%	2%	1%	1%	-19
90%	0%	9%	19%	5%	0%	15%	2%	5%	6%	2%	09
				2	024 Foreca	st: Now vs 1	month ago)			
10%	-13%	-19%	-2%	-3%	-13%	-4%	-8%	-8%	-5%	-11%	09
25%	-10%	-10%	0%	-1%	-5%	-2%	-2%	-4%	-2%	-2%	09
50%	-4.4%	-3.5%	1.4%	-0.2%	0.0%	0.3%	0.0%	-0.6%	-0.1%	-0.5%	0.09
75%	-1%	0%	6%	0%	1%	3%	1%	2%	0%	1%	39
90%	-1%	2%	13%	1%	3%	6%	2%	3%	3%	4%	59

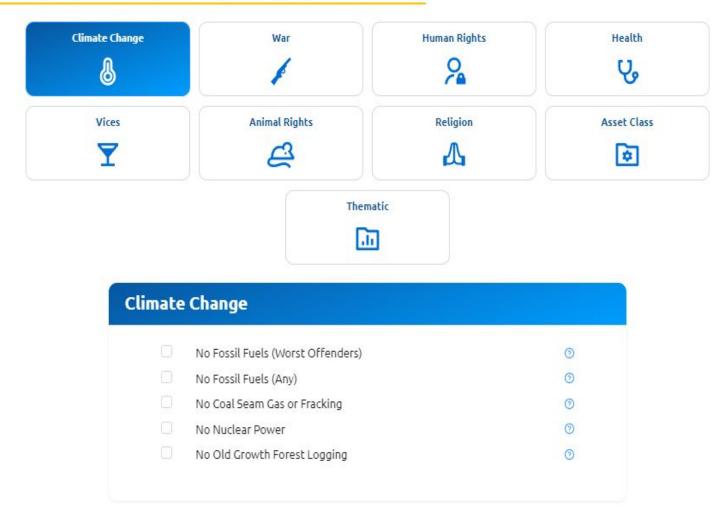
Q4 rebound:



Q4 rebound:

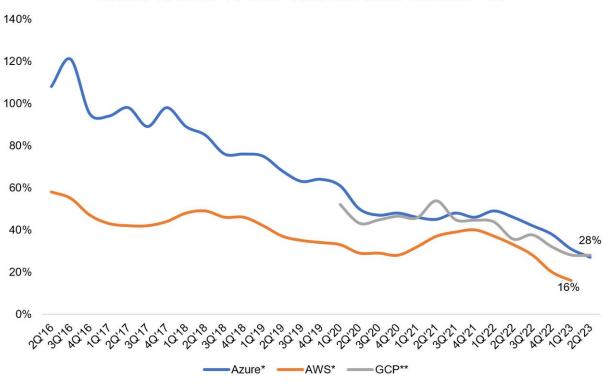


Choose themes to screen from your portfolio away from (i.e. remove stocks)

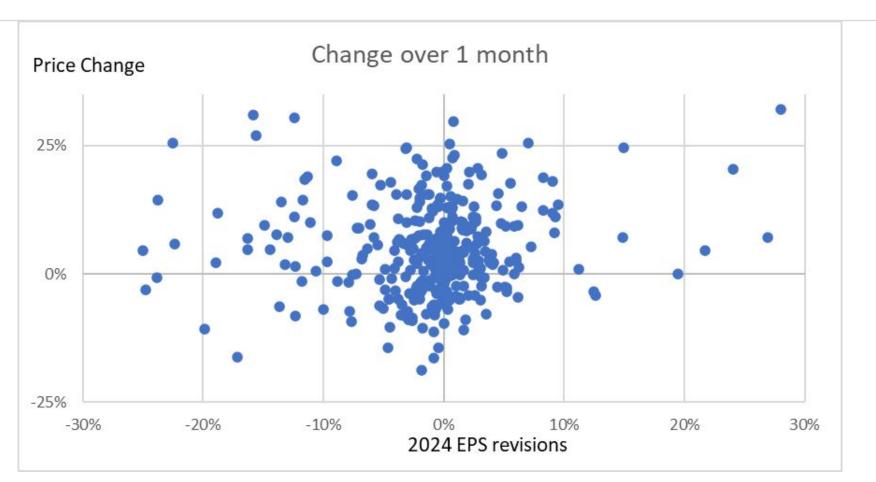


Cloud Growth:





Upgrades vs price:



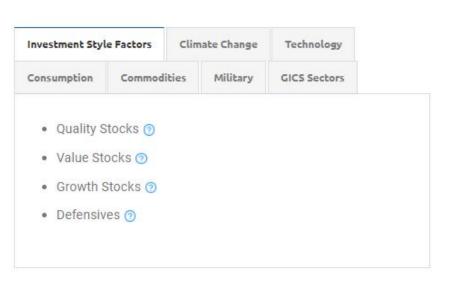
Personalise Your Portfolio

Screens Tilts

You can <u>exclude</u> the below to customise your portfolio

You can <u>add</u> the below to customise your portfolio

Climate Change	War	Human Rights	Health	Vices
Animal Rights	Religion	Asset Class	Thematic	
	- A	rst Offenders) (
No Fossil F		r Fracking ①		
 No Coal Se 		i i i dolling		
No Coal Se No Nuclea	r Power 👩)		





Account Selection

Investment Choice

Build Your Portfolio

Ethical Overlay

Review
Applicants
Bank Details
Compliance
Final Review

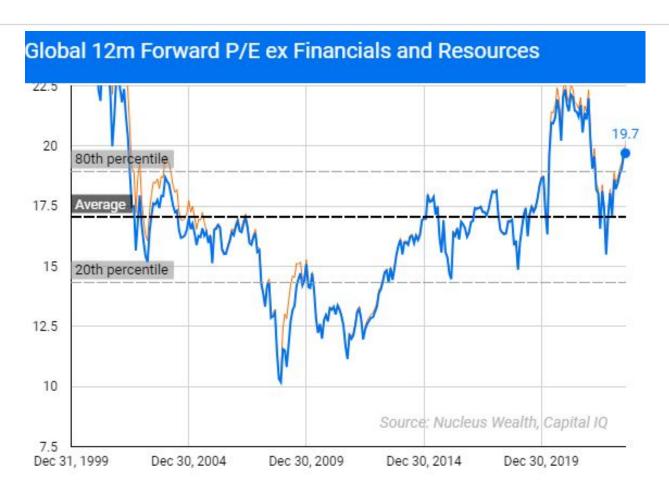
Risk Profile

Build Your Portfolio

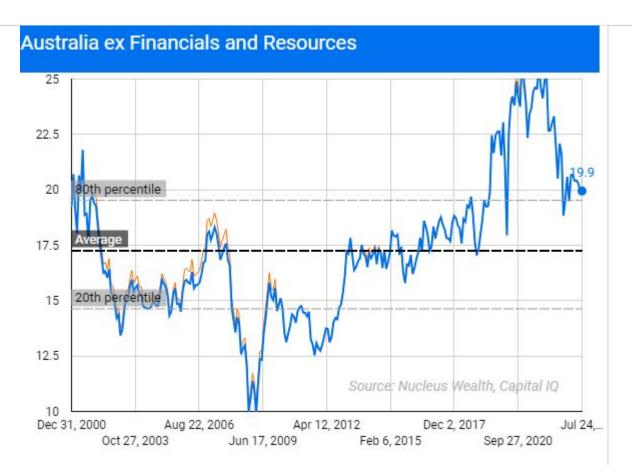
Need help with this page? D Video Tutorial

	ELECTRON DESCRIPTION OF THE PROPERTY OF THE PR		
Value Stocks ②	Growth Stocks ⑦		
Gold Stocks ①	Agribusiness ⑦		
Cloud Computing Stocks ③	Robotics/AI ⑦		
Cybersecurity ②	Clean Energy ③		
Battery Supply Chain ①	Nuclear Power ③		
Travel ⑦	Luxury Goods ③		
Global Communication Services ②	Global Consumer Discretionary ②		
Global Energy ⑦	Global Financials ③		
Global Industrials ⑦	Global Information Technology ③		
	Gold Stocks ③ Cloud Computing Stocks ③ Cybersecurity ③ Battery Supply Chain ③ Travel ③ Global Communication Services ③		

Valuations:



Valuations:



Viewer question of the week:

Are company earnings more resilient than we have assumed?

Drop your answers in the comments

Investment Outlook

- Asset Allocation: Bonds, International
- Factor allocation: Quality
- **Sector allocation:** Staples, Defensive

More from Nucleus Wealth:

Content: Nucleuswealth.com/content

Have a guest or topic suggestion for the show?

Leave a comment on YouTube

Find us on all major (and minor) podcast platforms:







Social media:



Facebook.com/nucleuswealth



Linkedin.com/company/nucleuswealth



Instagram.com/nucleus_wealth



Twitter.com/nucleuswealth