



RENTAL CRISIS: EFFECT ON THE AUSTRALIAN ECONOMY

Disclaimer:

The information provided on this presentation is general in nature and does not constitute personal financial advice. The information has been prepared without taking into account your personal objectives, financial situation or needs. Because of this, you should consider the appropriateness of the information for your own objectives, financial situation and needs before acting on it. Also, before you decide to invest in a financial product arranged by a representative of Nucleus Wealth Management Pty Ltd, ABN 54 614 386 266, corporate authorised representative of Nucleus Advice Pty Ltd AFSL 515796 (Nucleus Wealth or we or us), it is important that you read and consider the Product Disclosure Statement relating to the product before making any decision about whether to invest in it. Your Nucleus Wealth adviser can help you with this decision if you would like them to do so.

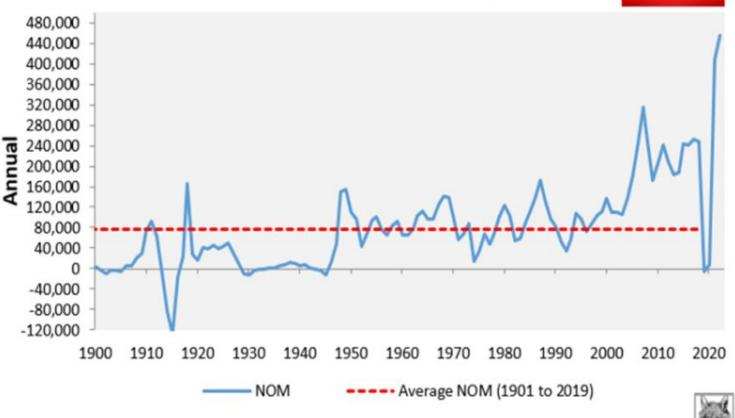
Record Immigration

- Population grew by an all-time high of 563,200 in the year to March, driven by record Net Overseas Migration of 454,300.
- Already smashed May Federal Budget's projection of 524,000 population increase off 400,000 NOM in FY2023

Australian Net Overseas Migration

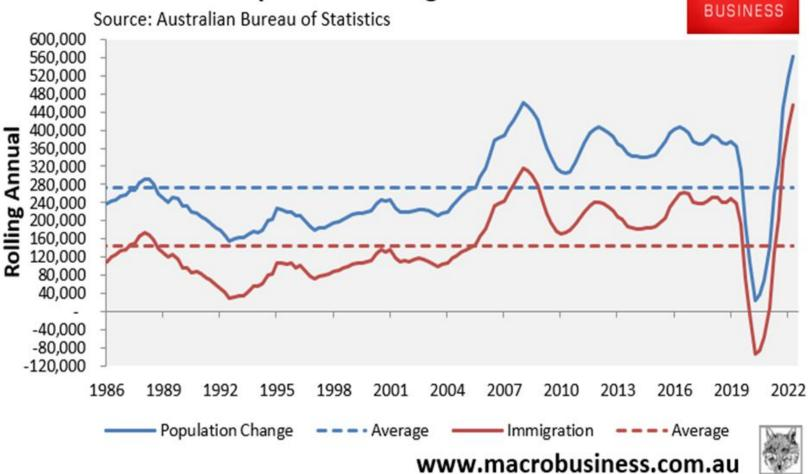
MACRO BUSINESS

Sources: Australian Bureau of Statistics; 2023 Federal Budget; 2023 IGR



www.macrobusiness.com.au

Australian Population Change

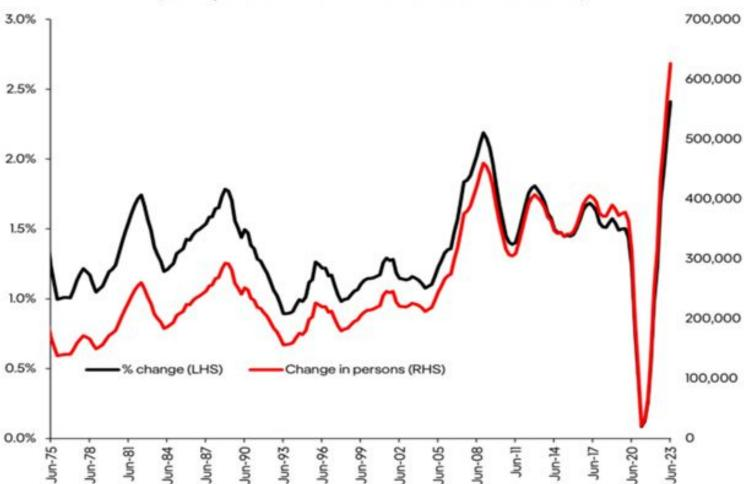


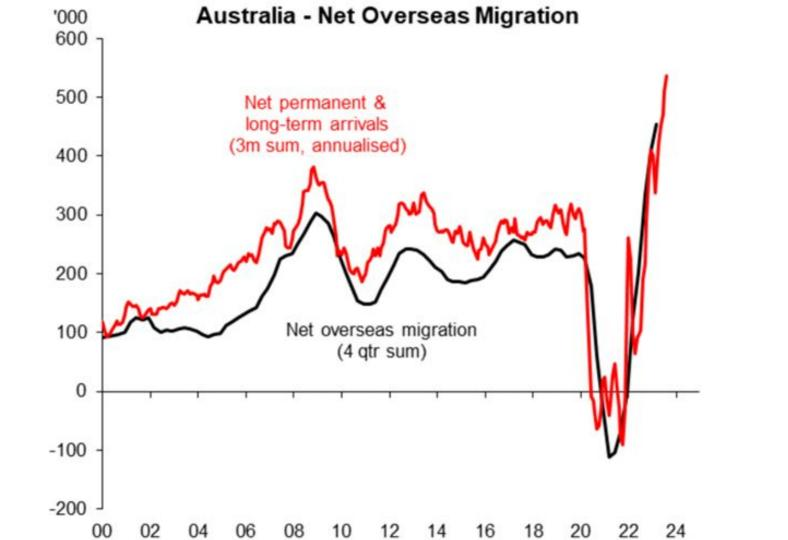
MACRO

Immigration likely rose further in Q2 & Q3

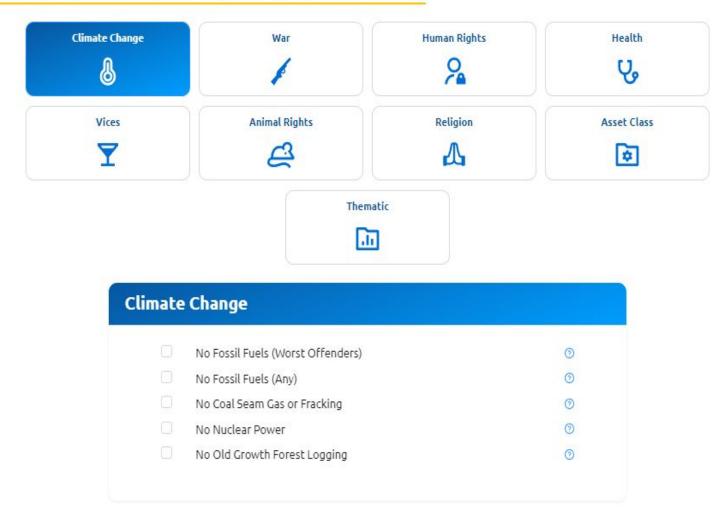
- The June quarter national accounts also estimated that Australia's population increased by 626,000 in the 2022-23 financial year. NOM ~500,000.
- Immigration boom deliberately engineered by Albanese Government:
- Extended post-study graduate visas by two years.
- Committed \$42 million and 600 staff to clear the so-called "one million visa backlog" and rubber-stamped as many visa applications as possible.
- Raised the permanent non-humanitarian migrant intake by 30,000 to 190,000.
- Raised the humanitarian migrant intake to 20,000.
- Approved 66,000 "pandemic event visas".
- Prioritised offshore visa applicants over onshore.
- Removed a requirement that international students acknowledge that they
 are not applying for a student visa to migrate to Australia.
- Signed migration agreements allowing Indian students and workers to live in Australia long-term.

Estimated annual change in population (extrapolated from ABS National Accounts)





Choose themes to screen from your portfolio away from (i.e. remove stocks)



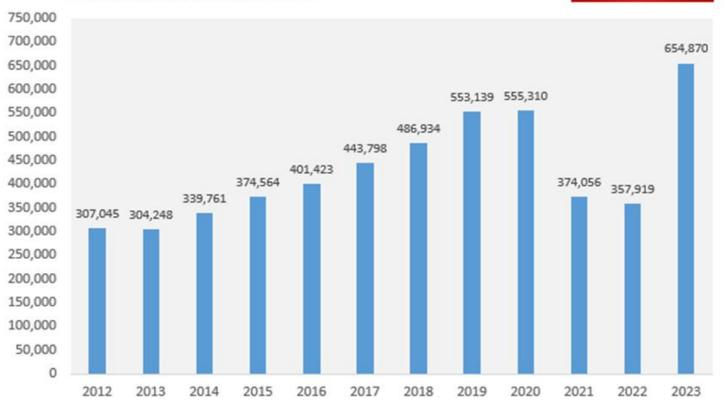
International students are driving the boom

- Latest Home Affairs visa data, 654,870 temporary student visas were on issue in July, over 100,000 more than the pre-pandemic peak.
- ABS monthly visa data showed a record 294,000 net student visa arrivals in the year to July, driving the 503,000 rise in overall net visa arrivals (excluding tourists).

Temporary Student Visas on Issue

MACRO BUSINESS

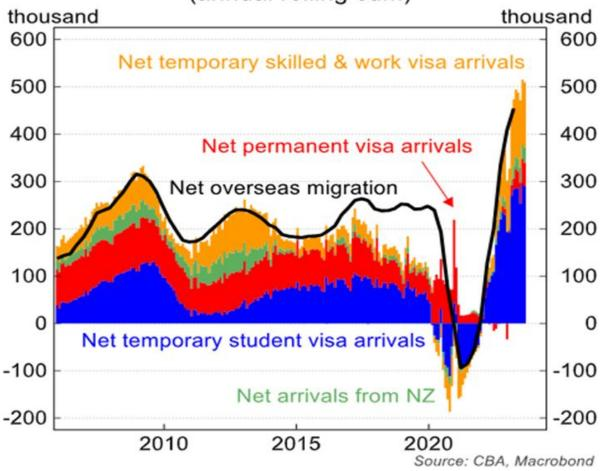
Source: Department of Home Affairs





NET OVERSEAS MIGRATION

(annual rolling sum)



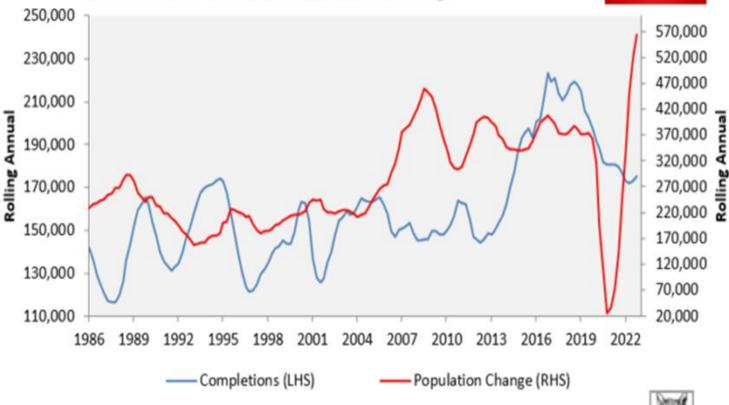
Severe impact on the housing market

- Australia's housing construction has lagged behind population growth since immigration was ramped up from 2005.
- The latest record immigration has driven rental vacancy rates to all-time lows and sent rental prices soaring

Dwelling Completions vs Population Change

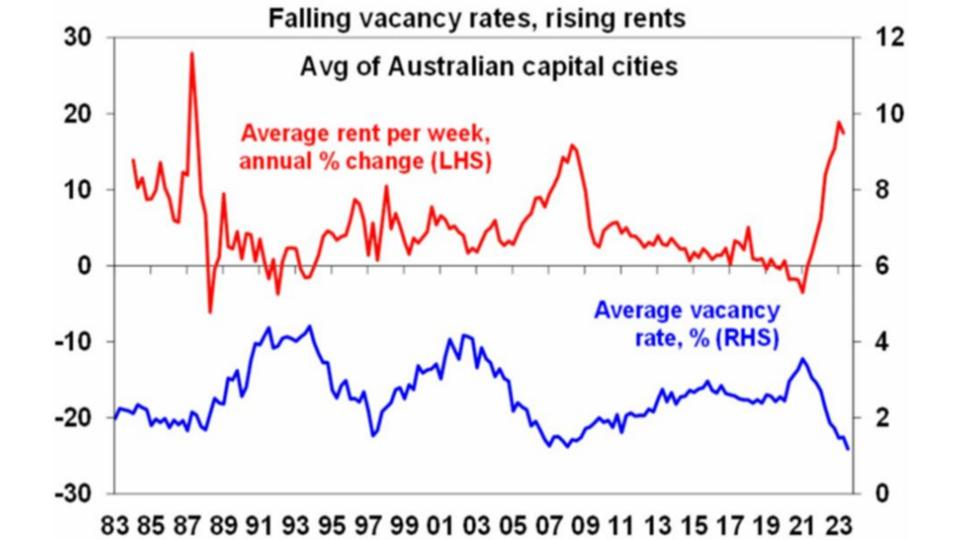
MACRO BUSINESS

Source: Australian Bureau of Statistics; 2023 Federal Budget



www.macrobusiness.com.au





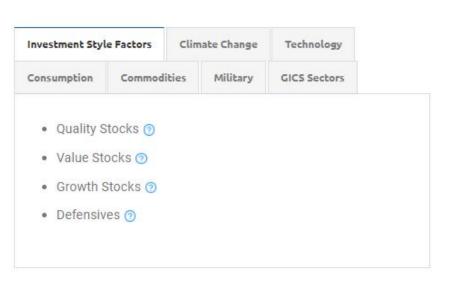
Personalise Your Portfolio

Screens Tilts

You can <u>exclude</u> the below to customise your portfolio

You can <u>add</u> the below to customise your portfolio

Climate Change	War	Human Rights	Health	Vices
Animal Rights	Religion	Asset Class	Thematic	
	Ž.	rst Offenders) (
No Fossil F		or Fracking ①		
 No Coal Se 				
No Coal Se No Nuclear	r Power 👩)		





Account Selection

Investment Choice

Build Your Portfolio

Ethical Overlay

Review
Applicants
Bank Details
Compliance
Final Review

Risk Profile

Build Your Portfolio

Need help with this page? D Video Tutorial

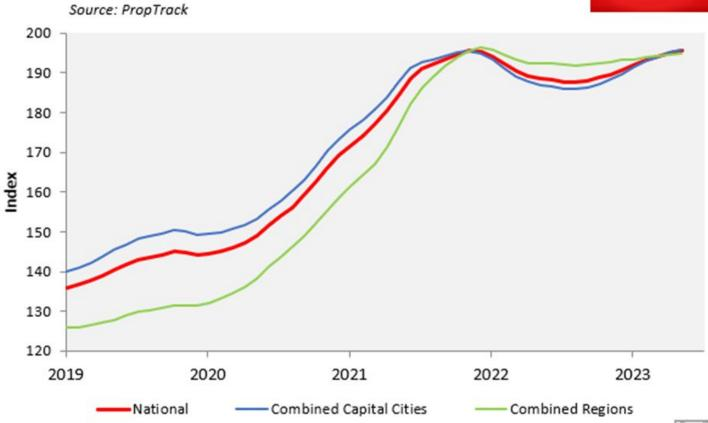
Value Stocks ②	Growth Stocks ⑦			
Gold Stocks ①	Agribusiness ⑦			
Cloud Computing Stocks ③	Robotics/AI ③			
Cybersecurity ①	Clean Energy ③			
Battery Supply Chain ①	Nuclear Power ③			
Travel ⑦	Luxury Goods ①			
Global Communication Services ②	Global Consumer Discretionary ⑦			
Global Energy ⑦	Global Financials ①			
Global Industrials ⑦	Global Information Technology ③			
	Gold Stocks ③ Cloud Computing Stocks ③ Cybersecurity ③ Battery Supply Chain ③ Travel ③ Global Communication Services ③			

Immigration boom has lifted house prices

 House prices are already back at last year's peak despite 4% of OCR rises.

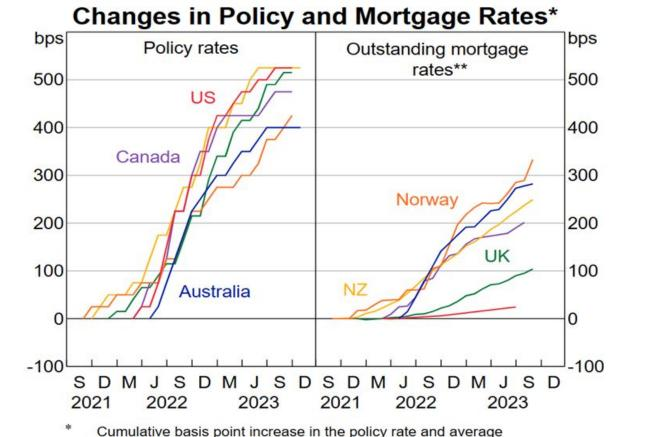
Australian Dwelling Values





www.macrobusiness.com.au





outstanding mortgage rate relative to the month immediately preceding first policy rate increase since the onset of the pandemic.

* Data for the US is interpolated between September 2022 and June 2023, Canada data to July 2023, and remainder to August 2023.

Sources: APRA; Black Knight; central banks; RBA.

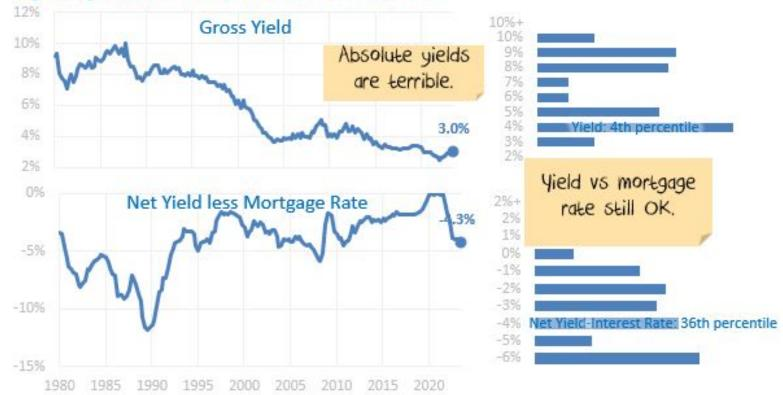
Sydney House: Affordability Measures



Sydney Units: Affordability Measures

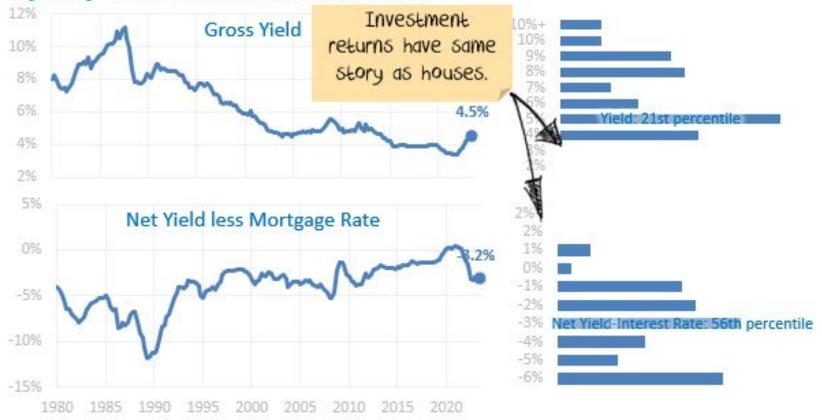


Sydney House: Investment Measures



Source: Nucleus Wealth, ABS, RBA, Domain, Rismark, SQM

Sydney Units: Investment Measures



Source: Nucleus Wealth, ABS, RBA, Domain, Rismark, SQM

Viewer question of the week:

Are there any signs that immigration will slow?

Drop your answers in the comments

More from Nucleus Wealth:

Content: Nucleuswealth.com/content

Have a guest or topic suggestion for the show?

Leave a comment on YouTube

Find us on all major (and minor) podcast platforms:







Social media:



Facebook.com/nucleuswealth



Linkedin.com/company/nucleuswealth



Instagram.com/nucleus_wealth



Twitter.com/nucleuswealth